Noise Abatement Subcommittee

Review of Noise Complaint Activity

APRIL 10, 2014

Madison, Wisconsin



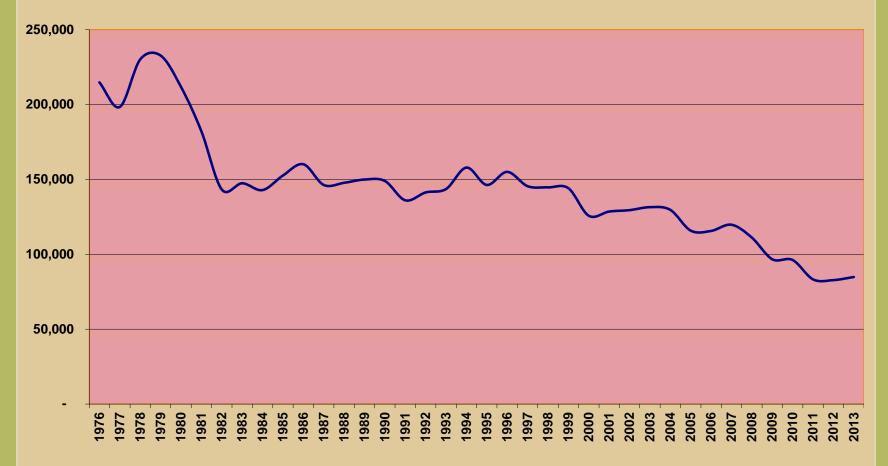
AIRCRAFT MOVEMENTS

Aircraft Movements	OCT 13–APR 14	OCT 12–APR 13	% Change			
Air Carrier	16,463	15,892	3%			
Military	2,208	2,425	-9%			
General Aviation	19,401	18,020	7%			
Total Movements	38,072	36,337	4%			



HISTORICAL AIRCRAFT OPERATIONS

Historical Total Aircraft Operations, DCRA



4/7/2015

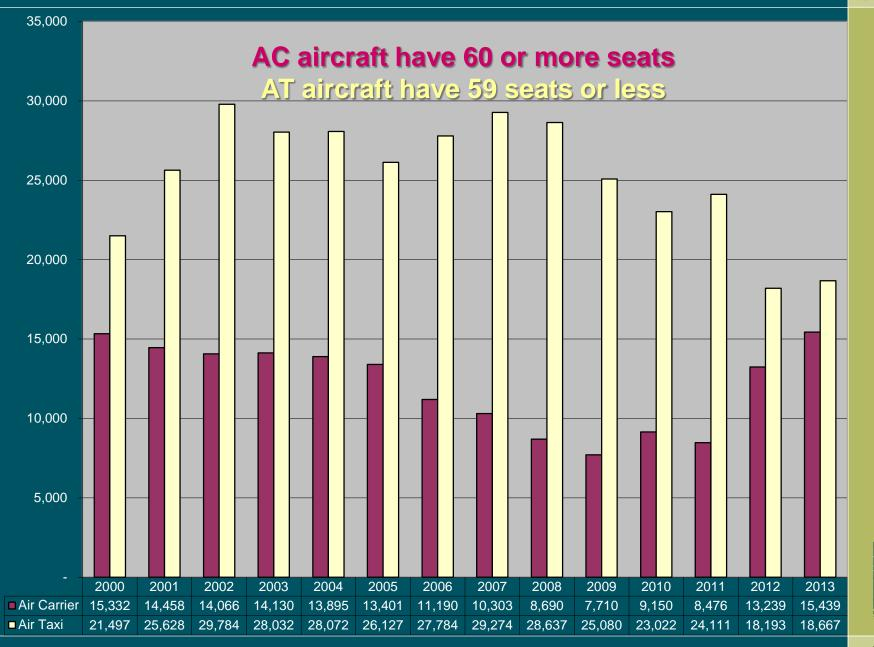
DANE COUNTY REGIONAL AIRPORT

HISTORICAL OPERATIONS BY AIRCRAFT TYPE



DANE COUNTY REGIONAL AIRPORT MADISON

AIR CARRIER (A-320, MD-88) vs AIR TAXI (CRJ, ERJ)



4/7/2015

DAN

REGIONAL AIRPORT

COMPLAINTS BY AREA

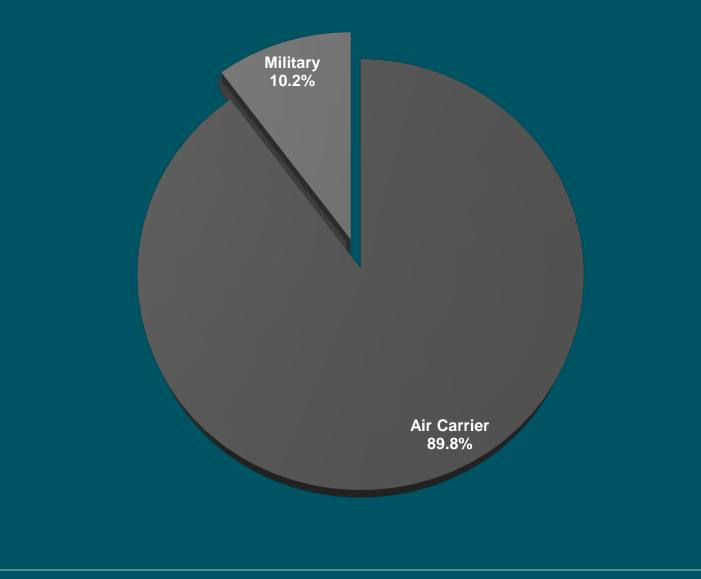
	OCT 13	- MAR 14	OCT 12 -	- MAR 13
Area	Complaints	Households	Complaints	Households
Blooming Grove	0	0	0	0
Burke	0	0	0	0
Deerfield	0	0	0	0
DeForest	117	1	22	2
Fitchburg	0	0	1	1
Madison	29	13	30	23
Marshall	0	0	0	0
Middleton	0	0	0	0
Monona	0	0	0	0
Stoughton	0	0	0	0
Windsor	0	0	0	0
Verona	0	0	0	0
Waunakee	0	0	3	2
Total	146	14	56	28

AREA	NUMBER OF CALLS
MADISON	29 (13 HOUSEHOLDS)
DEFOREST	117 (1 HOUSEHOLD)



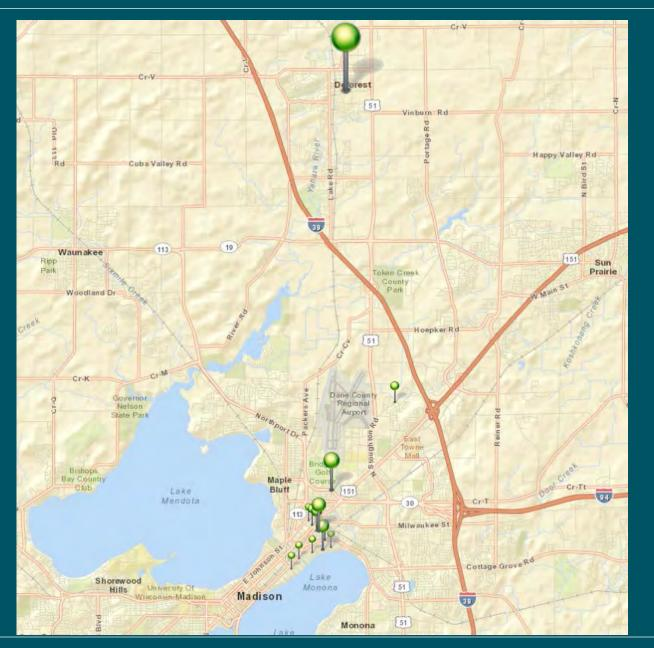
COMPLAINTS BY AIRCRAFT TYPE

OCT 13 - MAR 14





COMPLAINT LOCATIONS

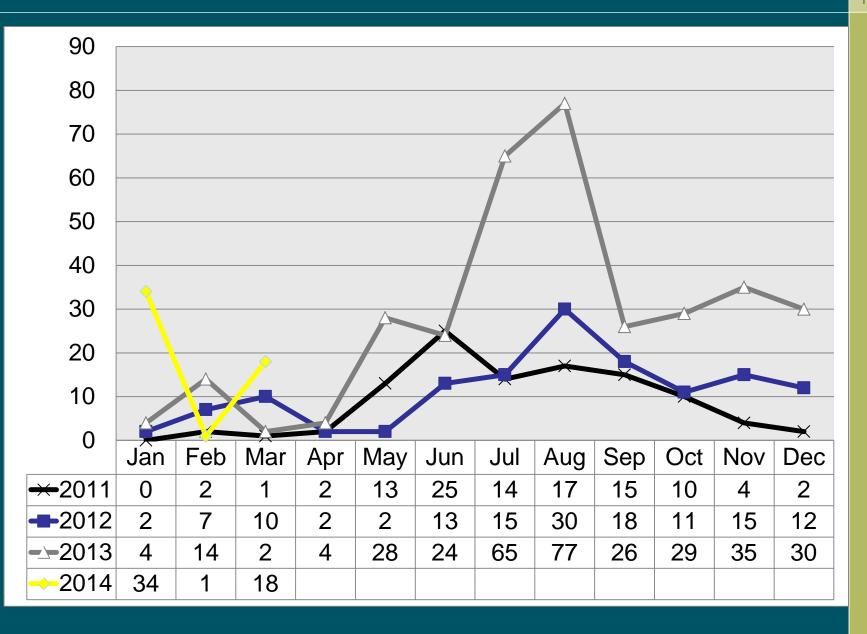




	ОСТ	NOV	DEC	JAN	FEB	MAR	TOTAL			
DAY	10	31	26	13	3 0 12					
NIGHT	18	4	4	21	1	6	54			
TOTAL	28	35	30	34	1	18	146			



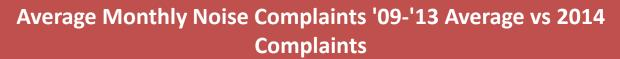
2011 - 2014 Noise Complaint History





Noise Complaint History

 \bigcirc





COMPLAINT HISTORY

OCT 13 - APR 14

	-	2	3	4	5	9	7	8	6	10	11	12	13	14	15	16	17	18	19	20	21	22	23	24	25	26	27	28	29	30	31
O C T	A A	A A A A A	A A A						A	A					A A A A	A A A A A													A A A	A A A	
N O V					A							A A A	A A A A	A A A	A A A A A A A A A A A	A A A A		Μ	A A A		A						A A				
D E C		A A A A A A A A A A		Μ	M M M	A	Μ					A A A A A A A A A						Μ		A A									A		
JAZ									A A A A A A A A A A A A A A A A A A	A		A A A		A A A A A M													A			A A	
F E B									A																						
M A R			A A A A		A A A A	A A					М	Μ		Μ			Μ	A		Μ						М					

DANE COUNTY REGIONAL AIRPOR

Month	Prevailing Wind	Greater than 5 kts
Jan	WNW – 11.5	94.0%
Feb	WNW – 12	93.4%
Mar	NW – 13	93.9%
Apr	S – 11.4	93.6%
Мау	S – 10.4	93.0%
Jun	S – 9.7	91.6%
Jul	S – 9.2	90.1%
Aug	S – 9.1	88.9%
Sep	S – 9.8	90.1%
Oct	S – 10.4	92.2%
Nov	S – 10.7	94.3%
Dec	WNW – 12.4	94.0%
Annual	S – 12.4	92.4%



NOISE ABATEMENT COMPLIANCE AUDIT

WEATHER / RUNWAY DATA	
WINDS AT 5 KNOTS OR HIGHER ¹	83.49%
VISIBILITY AT 5 STATUTE MILES OR LESS	13.41%
RUNWAYS CLOSED ²	18/36 = 59:06 3/21 = 492:33 14/32 = 467:14

¹ Based on METAR weather observations at the time of recorded aircraft operations.

² – Runway closures primarily due to snow and ice control



NOISE ABATEMENT COMPLIANCE AUDIT 2013

RUNWAY USE	
Aircraft observed departing to the North	35.46%
Aircraft observed arriving from the North	52.02%
Aircraft observed departing to the South	64.54%
Aircraft observed arriving from the South	47.98%

PASSUR FLIGHT TRACKING

15,781 operations recorded by Passur flight monitoring system

522 Passur observations of departures to the north and arrivals from the north when conditions allow for implementation of Noise Abatement Procedures

NOISE ABATEMENT COMPLIANCE AUDIT 2013

* * With 100% compliance of Noise Abatement Procedures, there are times aircraft are required to depart to the south and arrive from the south. * *

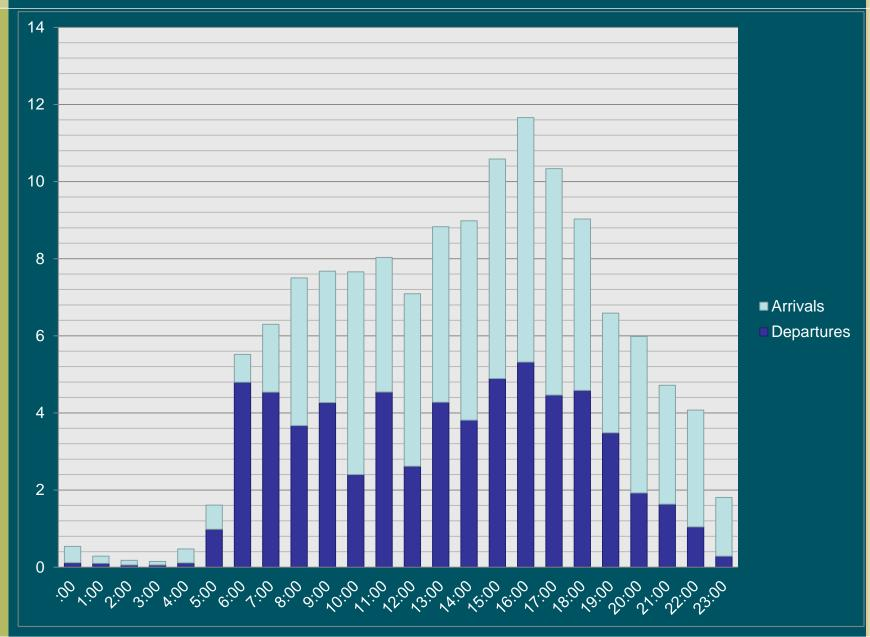
RUNWAY USE FACTORS											
	Wind	Visibility	Ceiling								
South Departure	75.92%	15.61%	0.00%								
South Arrival	74.54%	10.68%	23.20%								

* * Safety, traffic, airline requirements, and weather are all components which are factored into a pilot's decision when landing and taking off. * *



AVERAGE HOURLY OPERATIONS





4/7/2015

DANE COUNTY REGIONAL AIRFORT

24 Hour Aircraft Noise Line: 246-5841

Online Form: http://www.msnairport.com/community/noise.aspx Madison Automated Weather: 249-0615



Questions?

